


# Oil consumption and oil loss

# Oil consumption caused by:

#### **Distortion of cylinder bores**

Distortion of cylinder bores is easy to identify from individual, bright areas on the cylinder sliding surface. As a result, piston rings are not able to reliably seal distorted or deformed cylinder bores to prevent the ingress of engine oil or combustion gases.

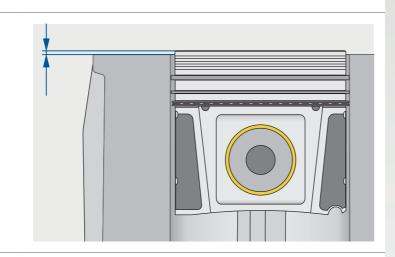
The engine oil can therefore enter the combustion chamber, where it is burned off.



#### Piston protrusion too great

If the piston protrusion is too great on a diesel engine, the pistons will strike against the cylinder head and jolt the injection nozzles. Additional fuel is injected and degrades the lubricating film on the cylinder surfaces.

This results in a high degree of mixed friction on the pistons, piston rings and the cylinder sliding surfaces.



# Faults in cylinder machining

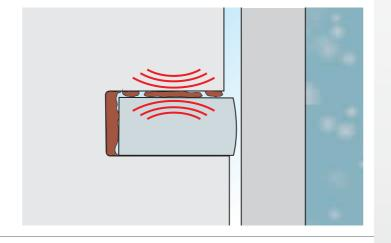
Faulty machining of cylinder bores results in problems with the "cylinder borepiston-piston rings" sealing system.

If the topography of the cylinder surface is incorrect, mixed friction may occur and therefore significantly increased wear and oil consumption.



# **Blocked piston rings**

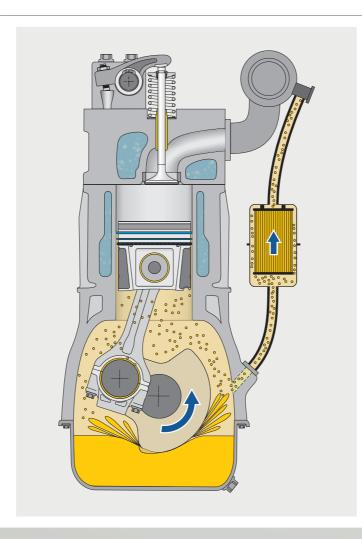
If the piston rings in a four-stroke engine are not able to run freely in the ring grooves, problems with sealing and therefore increased oil consumption will arise.



# Oil level too high

If the oil level is too high the crankshaft will be immersed in the crankcase sump and ultimately additional oil mist will form. This will swamp the oil separator system for the crankcase ventilation and render it ineffective.

Engine oil together with the blow-by gases will enter the intake air system via the crankcase bleed valve. These are then drawn in and burned off in the next combustion cycle.




# Oil consumption caused by:

#### Unfavourable operating conditions and usage errors

In addition to technical causes, unfavourable operating conditions for the vehicle may also result in increased oil consumption.

All driving conditions that cause an increase in fuel consumption have a negative impact on oil consumption.



# Oil loss caused by:

#### **Incorrect utilisation of sealants**

Liquid sealants may only be used for applications for which they are explicitly specified.

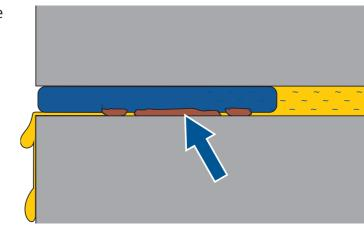
The unnecessary and excessive application of liquid sealant, particularly if solid seals are in use, can cause leaks.



# Foreign bodies between sealing areas

Foreign bodies between the seal and the component prevent correct sealing and may cause the component to become distorted.

Rust, sealant and paint residue that has not been completely removed may cause similar problems.



# Sealing area problems


If the surfaces of components are damaged (scratches, corrosion, rust, dented) or are not plane, the seal may not fulfil its intended function.

A gap will remain between the seal and the sealing area after joining the components through which engine oil or cooling liquid can escape.



# Oil pressure too high

If the oil pressure is too high, housing gaskets, oil filters, oil coolers and pipes may leak or crack.



# Further details on this subject can be found in our brochure "Oil consumption and

Or ask your local Motorservice partner. We have also provided a lot more information for you at www.ms-motorservice.com and on our Technipedia at www.technipedia.info.

The Motorservice Group is the sales organisation for the worldwide aftermarket activities of Rheinmetall Automotive. It is a leading supplier of engine components for the independent aftermarket. With the premium brands Kolbenschmidt, Pierburg, TRW Engine Components and the BF brand, Motorservice offers its customers a wide and comprehensive range of top quality products from a single source.



